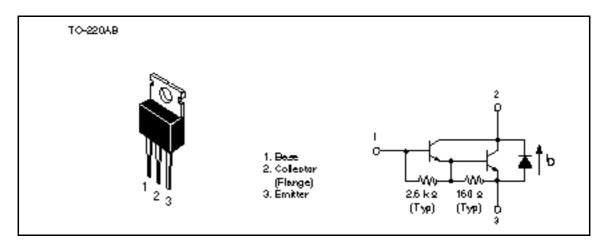
Silicon NPN Triple Diffused

HITACHI

Application

Low frequency power amplifier

Outline



Absolute Maximum Ratings ($Ta = 25^{\circ}C$)

Item	Symbol	Ratings	Unit	
Collector to base voltage	V_{CBO}	120	V	
Collector to emitter voltage	V_{CEO}	V _{CEO} 120		
Emitter to base voltage	V_{EBO}	7	V	
Collector current	Ic	6	А	
Collector peak current	C(peak)	12	А	
Collector power dissipation	P _C *1	40	W	
Junction temperature	Tj	150	°C	
Storage temperature	Tstg	-55 to +150	°C	
C to E diode forward current	l _D *1	6	А	

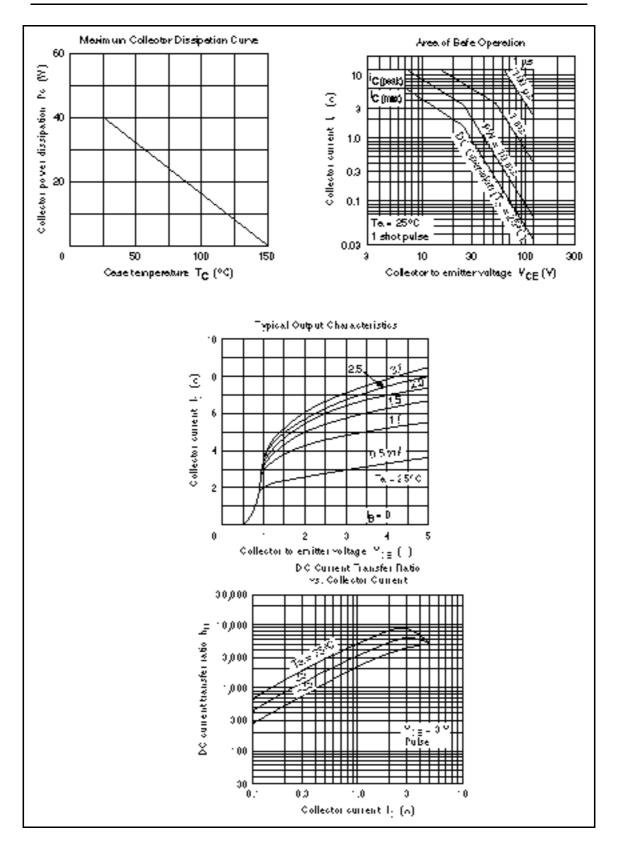
Note: 1. Value at $T_c = 25$ °C.

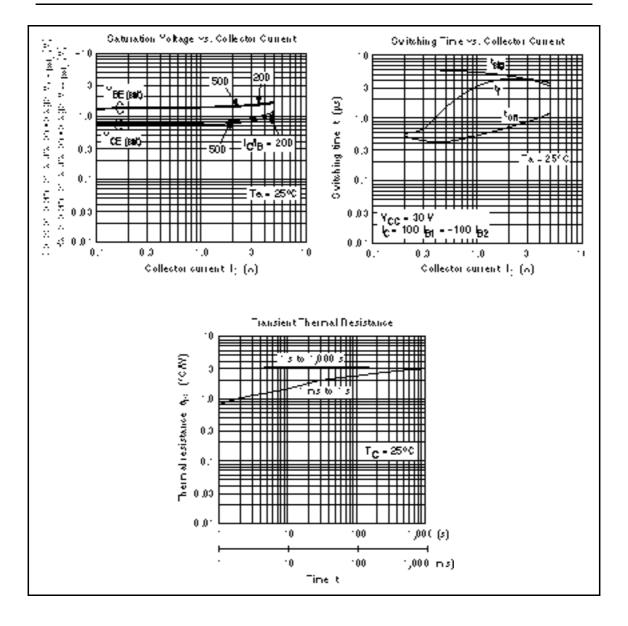


Electrical Characteristics ($Ta = 25^{\circ}C$)

Item	Symbol	Min	Тур	Max	Unit	Test conditions
Collector to emitter breakdown voltage	$V_{(BR)CEO}$	120	_	_	V	$I_{C} = 25 \text{ mA}, R_{BE} =$
Emitter to base breakdown voltage	$V_{(BR)EBO}$	7	_	_	V	$I_{E} = 50 \text{ mA}, I_{C} = 0$
Collector cutoff current	I _{CBO}	_	_	100	μΑ	$V_{CB} = 120 \text{ V}, I_{E} = 0$
_	I _{CEO}	_	_	10	μΑ	$V_{CE} = 100 \text{ V}, R_{BE} =$
DC current transfer ratio	h _{FE}	1000	_	20000		$V_{CE} = 3 \text{ V}, I_{C} = 3 \text{ A}^{*1}$
Collector to emitter saturation	V _{CE(sat)1}	_	_	1.5	V	$I_{\rm C} = 3 \text{ A}, I_{\rm B} = 6 \text{ mA}^{*1}$
voltage	V _{CE(sat)2}	_	_	3.0	V	$I_{\rm C} = 6 \text{ A}, I_{\rm B} = 60 \text{ mA}^{*1}$
Base to emitter saturation	$V_{\text{BE(sat)1}}$	_	_	2.0	V	$I_{\rm C} = 3 \text{ A}, I_{\rm B} = 6 \text{ mA}^{*1}$
voltage	$V_{BE(sat)2}$	_	_	3.5	V	$I_{\rm C} = 6 \text{ A}, I_{\rm B} = 60 \text{ mA}^{*1}$
C to E diode forward voltage	V_{D}	_	_	3.0	V	$I_{D} = 6 A^{*1}$
Turn on time	t _{on}	_	0.6	_	μs	$I_{\rm C} = 3 \text{ A}, I_{\rm B1} = -I_{\rm B2} = 6 \text{ mA}$
Storage time	t _{stg}	_	7.0	_	μs	_
Fall time	t _f	_	2.0	_	μs	

Note: 1. Pulse test.





When using this document, keep the following in mind:

- 1. This document may, wholly or partially, be subject to change without notice.
- 2. All rights are reserved: No one is permitted to reproduce or duplicate, in any form, the whole or part of this document without Hitachi's permission.
- 3. Hitachi will not be held responsible for any damage to the user that may result from accidents or any other reasons during operation of the user's unit according to this document.
- 4. Circuitry and other examples described herein are meant merely to indicate the characteristics and performance of Hitachi's semiconductor products. Hitachi assumes no responsibility for any intellectual property claims or other problems that may result from applications based on the examples described herein.
- 5. No license is granted by implication or otherwise under any patents or other rights of any third party or Hitachi, Ltd.
- 6. MEDICAL APPLICATIONS: Hitachi's products are not authorized for use in MEDICAL APPLICATIONS without the written consent of the appropriate officer of Hitachi's sales company. Such use includes, but is not limited to, use in life support systems. Buyers of Hitachi's products are requested to notify the relevant Hitachi sales offices when planning to use the products in MEDICAL APPLICATIONS.

HITACHI

Hitachi, Ltd.
Semiconductor & IC Div.
Nepon Bidg., 2-6-2, Ohte-machi, Chiyoda-ku, Tokiyo 100, Japan Tet Tokiyo (03, 3270-2414
Fex: (03, 3270-5400

For Author in formellon write to:

Hitachi America, Ltd. Semiconductor & IC Div. 2000 Sierra Point Parkway Briabana, CA. 94005-1835 U.S.A. Tat 445-589-8300

Fex: 415-583-4207

Bedronic Components Group Cartinertal Burope Danacher Straße 3 D-85622 Feldkirchen München Tet 089-9 94 80-0 Fex: 089-9 29 30 00

Hitechi Burope GmbH

Hitachi Burope Ltd.
Bedronic Componenta Dw.
Northern Burope Headquartera
Whitebrook Park
Lower Cook ham Road
Heidenhead
Barkshire SL68YA
Urited Kingdom
Tet 0628-858000
Fex: 0628-778322

Hitachi Asia Pta, Ltd 45 Collyer Quay \$20-00 Hitachi Tower Snappore 0404 Tet 535-2400 Fex: 535-4533

Hitachi Asia (Hong Kong) Ltd. Unit 706, North Towar, World Finance Centre, Herbour City, Centron Road Taim Sha Tau, Kowloon Hong Kong Tat 27:3592/8 Fax: 27:306074